ICES Journal of Marine Science

ICES Journal of Marine Science (2018), doi:10.1093/icesjms/fsy166

Local cod (*Gadus morhua*) revealed by egg surveys and population genetic analysis after longstanding depletion on the Swedish Skagerrak coast

Henrik Svedäng^{1,2,3*}, Julia M. I. Barth^{4,5}, Anders Svenson³, Patrik Jonsson³, Sissel Jentoft⁴, Halvor Knutsen^{6,7}, and Carl André⁸

¹Swedish Institute for the Marine Environment (SIME), Box 260, SE-405 30, Gothenburg, Sweden

²Baltic Sea Centre, Stockholm University, SE-106 91 Stockholm, Sweden

³Institute of Marine Research, Department of Aquatic, Resources, Swedish University of Agricultural Sciences (SLU), Box 4, SE-45330 Lysekil, Sweden

⁴Centre for Ecological and Evolutionary Synthesis, Department of Biosciences, University of Oslo, N-0316 Oslo, Norway

⁵Zoological Institute, University of Basel, Vesalgasse 1, 4051 Basel, Switzerland

⁶Institute of Marine Research Flødevigen, N-4817 His, Norway

⁷Centre for Coastal Research, University of Agder, N-4604 Kristiansand, Norway

⁸Department of Marine Sciences-Tjärnö, University of Gothenburg, SE-452 96 Strömstad, Sweden

*Corresponding author: tel: +46 766 185588; e-mail: henrik.svedang@gu.se.

Svedäng, H., Barth, J. M. I., Svenson, A., Jonsson, P., Jentoft, S., Knutsen, H., and André, C. Local cod (*Gadus morhua*) revealed by egg surveys and population genetic analysis after longstanding depletion on the Swedish Skagerrak coast. – ICES Journal of Marine Science, doi:10.1093/icesjms/fsy166.

Received 6 June 2018; revised 20 September 2018; accepted 18 October 2018.

Dramatic and persistent reductions in Atlantic cod (*Gadus morhua*) are common in many coastal areas. While offshore cod stocks still were abundant and productive, the Swedish west coast showed signs of diminishing adult cod abundance at the beginning of the 1980s, where the local cod component was considered to be extirpated. To survey the present cod spawning activity and stock composition, we initiated egg trawling over two consecutive years (203 hauls in total) in combination with population genetic analyses (425 individually genotyped eggs). Here, we provide evidence of cod spawning at the Swedish Skagerrak coast, suggesting recolonization or that local cod has recovered from a nearly depleted state. Early stage eggs were found inside fjords too far to have been transported by oceanic drift from offshore spawning areas. The cod eggs were genetically similar in early to late life-stages and cluster mainly with the local adult cod, indicating that eggs and adults belong to the same genetic unit. The cod eggs were genetically differentiated from adult North Sea cod, and, to a lesser degree, also from the Kattegat and Öresund cod, i.e. indicating a possible recovery of local coastal stock. The patterns of the genetic structure in the inshore areas are, however, difficult to fully disentangle, as Atlantic cod in the North Sea-Skagerrak area seem to be a mixture of co-existing forms: local cod completing their entire life cycle in fjords and sheltered areas, and oceanic populations showing homing behaviours. The egg abundances are considerably lower compared with what is found in similar studies along the Norwegian Skagerrak coast. Nevertheless, the discovery of locally spawning cod along the Swedish west coast—although at low biomasses—is an encouraging finding that highlights the needs for endurance in protective measures and of detailed surveys to secure intraspecific biodiversity and ecosystem services.

Keywords: conservation, egg abundance, fisheries management, genetic population structure, recruitment, spawning.

International Council for the Exploration of the Sea

Introduction

Fish productivity remains low in many parts of the world in comparison to historical levels, although some previously depleted fish stocks show encouraging signs of recovery due to protective measures (Costello et al., 2016). Even when recovery occurs, the pace is slow, especially in cases of prolonged overexploitation of already collapsed fish stocks (Neubauer et al., 2013). The decline in many Atlantic cod (Gadus morhua) stocks is illustrative in this sense. Albeit some depleted stocks show some degree of recovery such as in Canadian waters (Rose and Rowe, 2015) and in the northern North Sea (ICES, 2017), these upturns have seldom been fast nor complete. Lack of revival of adult cod abundance is known from, for instance, Scottish inshore areas (Thurstan and Roberts, 2010), the Swedish west coast (Bartolino et al., 2012), and in the southern North Sea (ICES, 2017). The reasons behind this rather slow recovery remain unclear, and there may be several possible explanations, such as changes in trophic structure, decline in individual growth due to size selective mortality (e.g. Sinclair et al., 2002), Allee effects (Hutchings, 2014; Kuparinen et al., 2014), and/or changes in population structure due to the loss of subpopulation components (Lilly et al., 2008).

How marine fish populations arise and how they are connected through time and space to other population units is central to fish population ecology (Sinclair and Solemdal, 1988) and the prospects of recoveries. Studies indicate that natal homing and barriers to dispersal such as hydrographic features between spawning sites are essential population structuring factors (Svedäng et al., 2007; André et al., 2016; Bonanomi et al., 2016; Jonsson et al., 2016; Zemeckis et al., 2017). Studies in the North Sea region suggest that sea currents connect cod population units by transporting propagules (i.e. eggs and larvae) from spawning grounds to nursery areas (Stenseth et al., 2006; Heath et al., 2008; Munk et al., 2009; Jonsson et al., 2016). Albeit mixing of eggs, larvae and juveniles from various population units may occur, genetic differentiation of populations appears to persist over time (Knutsen et al., 2004, 2011; André et al., 2016; Barth et al., 2017; Knutsen et al., 2018). Erosion of sub-population structure could hence imply losses of spawning sites, migration routes, and, eventually, reduced fish production, and thus may be of particular significance for stock recovery (Smedbol and Stephenson, 2001).

Where past local populations of Atlantic cod have entirely disappeared, it has been found difficult or impossible to predict the time needed for re-colonization (Hutchings, 2000; Rose *et al.*, 2011). Naturally, it is essential in studies on recovery potential and colonization processes, to first conclude whether local spawning still occurs or if the population has disappeared altogether. If spawning occurs on a regular basis, it is also an issue whether the spawning fish represent remnants of former populations or are immigrants from further afield.

The cod stocks along the Swedish west coast have become successively depleted, and in some places, probably even extirpated since the 1970s, as indicated by the deteriorated cod fisheries in these areas over the past decades (Svedäng, 2003; Svedäng and Bardon, 2003). The decline is profound, lasting and so far, no recovery has been identified (Sköld *et al.*, 2011; Bartolino *et al.*, 2012). This reduction has been attributed to an erosion of local stock structures (Svedäng, 2003). In support of such a local population structure, cod spawning activity has been documented throughout the Skagerrak and Kattegat (Figure 1; Hallbäck *et al.*, 1974; Jacobsson, 1982; Hagström *et al.*, 2007; Knutsen *et al.*, 2007; Knutsen

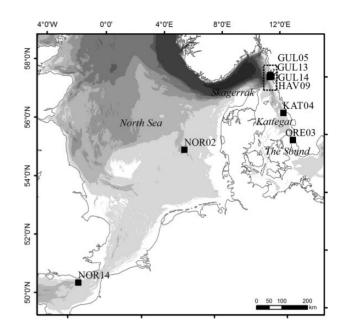


Figure 1. Map of the North Sea, Skagerrak, Kattegat, and Öresund. The inserted box on the Swedish west coast frames the combined study areas in 2013 and 2014 show in Figure 2.

et al., 2007; Vitale et al., 2008; Börjesson et al., 2013). There is historical evidence of cod spawning along the Swedish Skagerrak and Kattegat coasts, based on interviews with fishers and from fishers' private logbooks, which coincides with reports on higher stock productivity (Svedäng et al., 2004). According to official statistics, inshore county cod landings (i.e. reported cod fishing in the county of Bohuslän inside the archipelago) between the 1920s and 1960s amounted 400-600 tonnes annually, whereas the coastal cod fishing declined step by step until it vanished in late 1990s due to increasingly poor catches (Svedäng, 2003; Svedäng et al., 2004). These earlier landing records constitute a floor regarding potential yields in the Swedish Skagerrak inshore because the official landings report neither included subsistence nor recreational fishing catches. The total cod landings in 1999 in all kinds of fisheries except for trawl fishery, including both inshore areas and the "near offshore", amounted to \sim 70 tonnes, which is only $\sim 15\%$ of the official historical landings.

In spite of the much-reduced local cod stocks along the Swedish Skagerrak coast, juvenile abundance has been high in some years relative to the near absence of adult cod most of the time (Pihl and Ulmestrand 1993; Svedäng, 2003; Svedäng and Svenson, 2006). This paradox has led to the suggestion that juvenile cod found along the eastern Skagerrak coast may have been passively transported from offshore spawning areas (Munk et al., 1999; Svedäng, 2003; Cardinale and Svedäng, 2004). The unexpected low abundance of adult cod led to the hypothesis of return migration of juvenile and maturing fish to distant spawning areas (Pihl and Ulmestrand, 1993), which has been supported by recent tagging studies (Svedäng et al., 2007; André et al., 2016) and the genetic assignment of strong year classes of juvenile cod along both the Norwegian and Swedish Skagerrak coast to North Sea cod populations (Knutsen et al., 2004; André et al., 2016; Knutsen et al., 2018). Another potentially important element shaping the population structure of Atlantic cod are observed differences in the genomic architecture (such as chromosomal rearrangements,

see Berg *et al.*, 2016; Kirubakaran *et al.*, 2016; Sodeland *et al.*, 2016), which may enable local adaptations, and create barriers to gene flow among populations (Barth *et al.*, 2017). Barth *et al.* corroborated the clear separation between the North Sea and Kattegat cod population units demonstrated in previous studies (e.g. André *et al.*, 2016), but also showed that cod in eastern Skagerrak fjords (Gullmarfjord and Idefjord) cluster genetically with both the North Sea and Kattegat cod. Indeed, where spawning cod may still exist on the Swedish Skagerrak coast, they do

not form a population unit separate from the North Sea or Kattegat spawning cod, but rather a mechanical mixture of these two components. Barth *et al.* (2017) suggested that either the former local cod stocks are extirpated in the area or have never existed.

Here, we investigate whether cod spawning activity still occurs along the Swedish Skagerrak coast (Figures 1 and 2), which, if so, would inform us concerning the prospects of a future recovery. We studied the spawning activity by estimating the abundance of

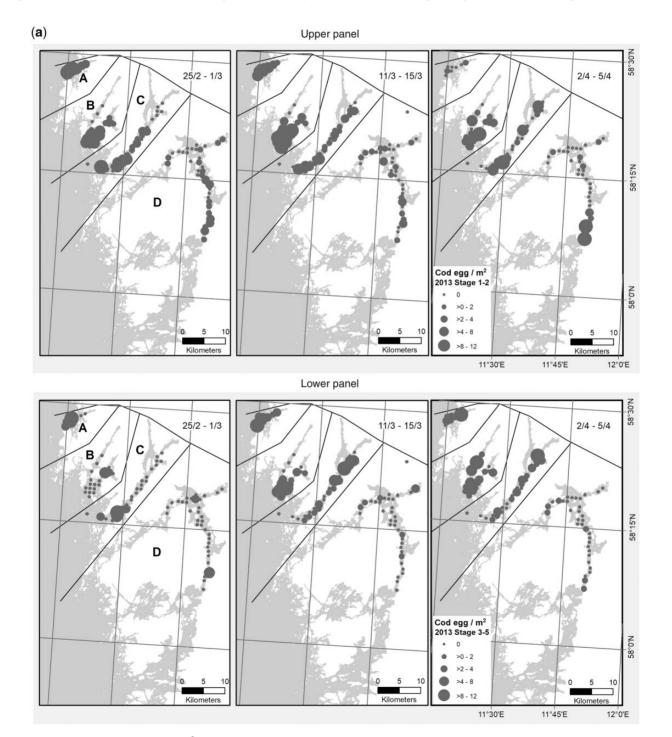


Figure 2. Catch-per-unit-effort (no. m^{-2}) of potential cod eggs in different developmental stages and survey in (a) 2013 and (b) 2014 on the Swedish Skagerrak coast. Areas A-F identify the different studied coastal areas. Point size indicates quantity of cod eggs per station.

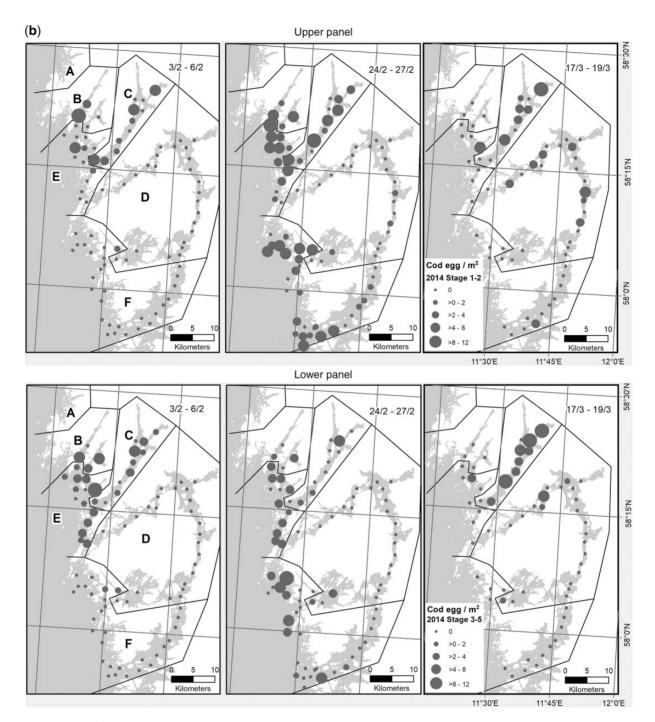


Figure 2. Continued.

early life stage cod eggs, which are 0–4 days old (stage I–Ib), or six days old (stage II), respectively (Geffen *et al.*, 2006). For such short periods of time, only limited horizontal transportation of the eggs in the order of a few up to 20 km may be assumed to have taken place since oviposition, depending on where in the water column the eggs are deposited (Arneborg, 2004; Pacariz *et al.*, 2014; Espeland *et al.*, 2015; Jonsson *et al.*, 2016). In other words, by estimating egg abundances across a geographic area, it is possible to identify spawning sites or "hot spots" (e.g. Bui et al., 2011). Secondly, using a panel of SNP markers, we assessed the genetic clustering of these early-stage cod eggs in comparison to

reference populations of spawning adult cod (André *et al.*, 2016; Barth *et al.*, 2017) to investigate the origin of the observed cod eggs on the Swedish Skagerrak coast.

Material and methods Egg surveys

We carried out fish egg surveys in the Swedish Skagerrak during two consecutive years. In 2013, we investigated egg abundance with vertical tows in four fjords: Bottnafjord, Brofjord, Gullmarfjord, and Havstensfjord (Figure 2a; Table 1). As to cover

Table 1. Total number of cod eggs in early stages (I-II) per area and survey in 2013 an	1a 2014.
---	----------

			Survey occasion and date	
ID	Locality	1	2	3
Year of samp	ling: 2013	25 Feb-1 March	11-15 March	2–5 April
2013A	Bottnafjord	1	31	2
2013B	Brofjord	27	91	28
2013C	Gullmarfjord	5	48	25
2013D	Havstensfjord	19	17	16
	Sum	52	187	71
Year of samp	ling: 2014	2–6 Feb	24–27 Feb	17–19 March
2014B	Brofjord inshore	2	6	0
2014C	Gullmarfjord	3	24	7
2014D	Orust inshore	0	3	7
2014E	Coastal Gullmarfjord & Brofjord	1	24	2
2014F	Inshore Tjörn & coastal Tjörn and Orust	0	37	1
	Sum	6	94	17

peak spawning activity, the survey was repeated three times all together in February, March, and April (Table 1; Supplementary Table S1). The tows were conducted at 71, 81, and 83 stations on the three sampling occasions, arranged by square grids covering the target areas. Some stations varied between surveys due to changes in ice cover. Fish eggs were sampled with vertical tows using a WP2 (\emptyset 1 m, mesh size 500 µm). The vertical speed of the net was 0.5 m s⁻¹. The tows were usually made from the bottom (down to a maximum 50 m depth) to the surface, meaning that at all sites except in some parts of the Gullmarfjord, the tows covered the whole water column. Each survey included several days of sampling.

In 2014, the egg survey was partly moved to the south, omitting the Bottnafjord area and extending the investigation by including the inshore of Hakefjord and Koljefjord, and more exposed areas west of the islands of Orust and Tjörn close to the offshore (Figure 2b; Table 1). The survey was repeated three times during February–March (Supplementary Table S1), including 85, 83, and 62 stations respectively. The number of stations varied due to weather conditions with high wind speed restricting the number of stations close to the open offshore.

Egg sorting

We analysed all water samples within 24 h and all detected gadoid eggs within the size interval of Ø 1.2–1.6 mm were staged according to Thompson and Riley (1981). Subsequently, we preserved the eggs in 96% ethanol for genetic analyses of individual eggs.

Atlantic cod egg abundance

Atlantic cod egg abundance per square metre was calculated as the number of eggs per haul divided by the surface area of the net (0.785 m^2) . Mean egg abundance was estimated as the mean number of eggs per tow and locality, by pooling all eggs identified as Atlantic cod (using species specific DNA marker, see below) per locality and sampling occasion, divided by the number of valid egg tows. Because not all gadoid eggs were included in the analysis in 2013 due to resource limitations, and due to the fact that some eggs with a gadoid appearance turned out to have been damaged, some underestimation of the total number of cod eggs may have occurred. Therefore, to compensate for this possible reduction, the proportion of Atlantic cod eggs per locality and sampling occasion was estimated. This proportion was hence multiplied by the number of non-analysed gadoid eggs to determine the total number of potential cod eggs. Finally, we calculated the catch-per-unit-effort (CPUE) of eggs in different stages as the potential number of cod eggs divided by the number of hauls per locality. Both the total CPUE for all cod eggs, as well as the CPUE for cod eggs in early stages (i.e. I–II), were estimated.

Egg species identification and genotyping

DNA was extracted from the ethanol-preserved eggs in 96-well format using a modification of the salt extraction protocol (Aljanabi and Martinez, 1997). A species-specific marker for Atlantic cod was used for proper identification of cod eggs (Taylor *et al.*, 2002). Furthermore, the identified cod eggs were genotyped individually, using a set of 25 diagnostic SNP loci selected from previous studies: 13 loci identified by Heath *et al.* (2014) to study population structure in the North Sea area, and 12 loci from Berg *et al.* (2015), based on the ability to discriminate between the Kattegat and North Sea cod (Supplementary Table S2). SNP genotyping of eggs was done using KASPar assays (LGC, UK).

Genetic comparison of cod eggs relative to adult spawning populations

To determine the likely origin of the cod eggs collected in the Swedish Skagerrak, we assessed the genetic similarity of individual eggs relative to adjacent source populations. As such, we included samples of adult cod at spawning from the two major spawning units in the North Sea and Kattegat/Öresund (see Barth et al., 2017), as well as adult cod from putative local spawning aggregations in eastern Skagerrak fjords (Figure 1; Table 2). The samples were mainly obtained from scientific surveys but also from commercial and recreational fishing. For these adult reference populations, we used already generated genotype data (12K Illumina SNP-chip) obtained from Berg et al. (2015) [eastern North Sea (NOR02), Kattegat (KAT04), and Öresund (ORE03)], Barth et al. (2017) [Gullmarfjord 2005 (GUL05) and Havstensfjord (HAV 09)]. Genotype data for Gullmarfjord 2013 (GUL13) and Gullmarfjord 2014 (GUL14) were obtained using the same method as described in Barth et al. (2017). The reference sample from the southern North Sea (NOR14) was genotyped together

Table 2. Sample information for adult reference populations.

Sample ID	Locality	Stage (% spawning)	Date	Lat	Long	n
NOR02	North Sea	Adult (100)	Mar 2002	55.57	05.85	42
NOR14	Eastbourne	Adult (n/a)	Mar 2014	50.61	00.33	8
GUL05	Gullmarfjord	Adult (100)	Mar 2005	58.24	11.36	47
GUL13	Gullmarfjord	Adult (100)	Apr 2013	58.17	11.30	20
GUL14	Gullmarfjord	Adult (100)	Jan-Mar 2014	58.18	11.32	28
HAV09	Havstensfjord	Adult (100)	Mar 2009	58.18	11.43	12
KAT04	Kattegat	Adult (96)	Feb 2004	56.90	12.15	48
ORE03	Öresund	Adult (100)	Mar 2003	55.95	12.70	48
					Total	253

Table 3. Genetic sample information for cod eggs.

ID	Egg sampling locality	Stage I–II	Stage III-V	n
2013A	Bottnafjord	28	40	68
2013B	Brofjord	54	63	117
2013C	Gullmarfjord	33	50	83
2013D	Havstensfjord	9	8	17
2014B	Brofjord inshore	4	5	9
2014C	Gullmarfjord	22	19	41
2014D	Orust inshore	4	4	8
2014E	Coastal Gullmarfjord and Brofjord	23	13	36
2014F	Coastal Tjörn and Orust; inshore Tjörn	31	15	46
	Total	207	218	425

Sample ID, number and stage of individually genotyped eggs collected in 2013 and 2014 at different sampling sites (Figure 2).

with the cod eggs using KASPar assays, thus enabling control for genotyping consistency among genotyping platforms. In total, we used genotype data for 25 SNP loci in 948 individuals. We filtered the data on genotyping success including only individuals that were successfully genotyped for at least 20 loci. The final dataset consisted of 425 cod eggs and 253 adult individuals genotyped for 20–25 loci. The egg data were pooled over the three sampling occasions per year, and over nearby sampling sites, resulting in four pooled samples (locations) in 2013 and five in 2014 (see Tables 2 and 3 for details).

Genetic clustering of cod eggs and adults was assessed using principal component analysis (PCA) by applying the function smartpca included in the software EIGENSOFT v6.0.1 (Patterson *et al.*, 2006; Price *et al.*, 2006). We used "lsqproject" to correct for missing data. Separation of clusters was tested with ANOVA in R v3.3.3 (R Core Team, 2017). Population differentiation (F_{ST}) among all eight adult and nine egg samples were also estimated using Genepop 4.2, with exact tests of statistical significance. False discovery rate (FDR) (Benjamini and Hochberg, 1995) was used to correct for multiple testing.

Results

Cod egg surveys

Atlantic cod eggs in early developmental stages (stages I–II), were found at all localities in both years (Table 4; Supplementary Table S3). The density of eggs was unevenly distributed, both within as well as among localities (Figure 2a and b). The CPUE of eggs in stages I–II at the different coastal localities varied between the years (Table 4). In 2013, the highest CPUE was observed in the Bottnafjord and Brofjord, whereas in 2014, the CPUE was

higher in the Gullmarfjord. Egg densities at a comparable level were also found in 2014 west of the large islands of Orust and Tjörn, in the vicinity of the outer skerries close to the offshore. In both years, the highest densities within the localities occurred at closely situated sampling sites (Figure 2). Eggs in later developmental stages were often found in close vicinity to where eggs in early stages of development had been collected. This progression of egg developmental stages up to the larval stage over the sampling period occurred in both years (Table 4).

Genetic assessment of locally spawned eggs

PCA based on 25 SNPs showed a scattered distribution of both adults and eggs (Figure 3a). There was, however, a clear separation between the North Sea and the Kattegat/Öresund adult reference samples (Figure 3b). The first principal component (PC) axis explains 11.2% of the total genetic variation and is defined by a significant separation among the three adult reference groups [North Sea (NOR02) vs. Kattegat/Öresund (KAT04, ORE03) ANOVA, $F_{1, 138} = 284$, p < 0.001; North Sea vs. Gullmarfjord/ Havstensfjord (GUL05/GUL13/GUL14/HAV) ANOVA, $F_{1, 149} =$ 78.9, p < 0.001; and Kattegat/Öresund vs. Gullmarfjord/ Havstenfjord ANOVA, $F_{1, 203} = 49.5$, p < 0.001; Figure 3a and b; for mean PCA scores see Figure 3j]. The adult Skagerrak fjord samples (HAV09, GUL05, GUL13, and GUL14) show no significant differentiation among each other, except for the comparison between the Gullmarfjord samples GUL05 with GUL14 (ANOVA, $F_{1, 75} = 8.3$, p < 0.01; Figure 3c and j). Pairwise estimates of F_{ST} also show a strong differentiation among the adult reference samples (e.g. NOR02 vs. KAT04 $F_{ST} = 0.182$; for all pairwise F_{ST} values see Table 5).

The PCA analysis did not detect any differentiation between egg samples and young (stage 1-2) and older (stage 3-4 and larvae) egg samples were not differentiated (Figure 3g-i). Egg year classes, 2013 vs. 2014 (Figure 3e and f) were not separated either, but the combined egg sample was significantly separated along PC1 from all three adult reference groups, the North Sea, Kattegat/Öresund, and the adult Skagerrak fjord samples (ANOVA $F_{1, 466} = 212$, p < 0.001; $F_{1, 520} = 39.3$, p < 0.001; and $F_{1, 531} = 10.6, p < 0.01$) (Figure 3j). Likewise, all pairwise F_{ST} estimates between the North Sea and the different egg samples were relatively high and statistically significant (Table 5). Inspecting the separate pairwise F_{ST} comparisons in more detail (Table 5), we find, however, that the egg samples were not differentiated from the two adult Skagerrak samples collected furthest inside the fjord system (adult Gullmarfjord 2005 and Havstensfjord), and to a varying degree to the two Gullmarfjord samples collected

Table 4. The development of cod eggs over time in 2013 and 2014 at the studied localities.

ID	Year, locality and egg stages	Survey 1 No. m ⁻²	Survey 2 No. m ⁻²	Survey 3 No. m ⁻²
	Year of sampling: 2013			
2013A	Bottnafjord			
	Stage I–II	3.4 ± 1.9	4.9 ± 2.7	0.32 ± 0.59
	Stage III–IV	1.1 ± 1.4	2.7 ± 1.6	2.0 ± 2.2
	Stage V and larvae	0.16 ± 0.45	0.0	0.16 ± 0.45
2013B	Brofjord			
	Stage I–II	2.4 ± 1.9	5.3 ± 4.8	2.0 ± 1.9
	Stage III–IV	0.20 ± 0.64	1.7 ± 1.8	1.9 ± 2.1
	Stage V and larvae	0.0	0.06 ± 0.27	0.46 ± 0.93
2013C	Gullmarfjord			
	Stage I–II	1.6 ± 2.0	2.3 ± 2.1	1.2 ± 1.8
	Stage III–IV	0.35 ± 0.90	1.3 ± 1.9	1.0 ± 1.5
	Stage V and larvae	0.0	0.05 ± 0.24	0.18 ± 0.45
2013D	Havstenfjord			
	Stage I–II	0.62 ± 0.85	0.72 ± 1.0	0.49 ± 1.3
	Stage III–IV	0.09 ± 0.42	0.15 ± 0.42	0.15 ± 0.40
	Stage V and larvae	0.0	0.0	0.0
	Year of sampling: 2014			
2014B	Brofjord inshore			
	Stage I–II	0.74 ± 1.2	2.4 ± 1.5	0.0
	Stage III–IV	2.3 ± 1.7	0.87 ± 1.1	0.0
	Stage V and larvae	0.0	0.0	0.0
2014C	Gullmarfjord			
	Stage I–II	0.43 ± 0.56	2.8 ± 3.0	1.1 ± 1.3
	Stage III–IV	0.90 ± 1.3	0.58 ± 1.2	1.7 ± 1.2
	Stage V and larvae	0.0	0.0	0.13 ± 0.40
2014D	Orust inshore			
	Stage I–II	0.0	0.18 ± 0.48	0.42 ± 0.78
	Stage III–IV	0.0	0.14 ± 0.50	0.15 ± 0.52
	Stage V and larvae	0.0	0.0	0.0
2014E	Coastal Gullmarfjord & Brofjord			
	Stage I–II	0.15 ± 0.42	2.9 ± 2.6	0.32 ± 0.41
	Stage III–IV	1.4 ± 1.7	1.5 ± 0.99	0.16 ± 0.45
	Stage V and larvae	0.0	0.21 ± 0.73	0.0
2014F	Inshore Tjörn & coastal Tjörn and Orust			
	Stage I–II	0.009 ± 0.05	1.8 ± 1.6	0.08 ± 0.33
	Stage III–IV	0.018 ± 0.07	0.86 ± 1.8	0.0
	Stage V and larvae	0.0	0.082 ± 0.32	0.0

CPUE (\pm SD) of estimated potential Atlantic cod eggs per square metre (eggs m⁻²) by developmental stages per locality and survey occasion in 2013 and 2014, respectively. CPUE is estimated as the total observed number of potentially Atlantic cod eggs divide by the number of hauls per locality and sampling occasion.

closer to the fjord mouth, and even more strongly differentiated to Kattegat and Öresund adult samples (Table 5).

Discussion

Evidence of local cod spawning on the Swedish Skagerrak coast

By combining egg survey data and genetic analyses, this study reveals that local spawning of Atlantic cod on the Swedish Skagerrak coast is a wide-spread and regular phenomenon, although the present spawning activity is low (c.f. Espeland *et al.*, 2007). Previous investigations have indicated that the cod stocks along the Swedish west coast could be depleted or even extirpated (Svedäng, 2003; Svedäng and Bardon, 2003; Bartolino *et al.*, 2012). Indeed, the very existence of such local populations has been a matter of debate for several decades (e.g. Pihl and Ulmestrand, 1993; Barth *et al.*, 2017). In contrast, we find here evidence of a homogenous, separate coastal population. Yet, its origin cannot be determined with certainty albeit present observations suggest it existed before the stock decline in the late 1970s (Svedäng and Bardon, 2003) rather than formed recently, since the egg samples suggest a closer connection to the Kattegat stock in spite of the present stronger influence from the North Sea population components (André *et al.*, 2016; Barth *et al.*, 2017). These new insights thus give us a better understanding of the current cod population structure on the Swedish Skagerrak coast and how subpopulations may have been formed and are maintained.

These results are highly important for an ecosystem fisheries management (c.f. Long *et al.*, 2015; Bryhn et al., 2017) that needs to take the presence of local spawning into account in future planning. However, patterns of the genetic structure are difficult to disentangle, as Atlantic cod in the North Sea—Skagerrak—Kattegat area seem to be a mixture of co-existing resident local forms, completing their entire life cycle in fjords or sheltered areas, and oceanic populations (Knutsen *et al.*, 2011, 2018; Barth *et al.*, 2017).

A key element of the population dynamics of cod in coastal Skagerrak has been the continued and unfaltering level of recruitment of juvenile cod, in spite of the prevailingly low adult cod

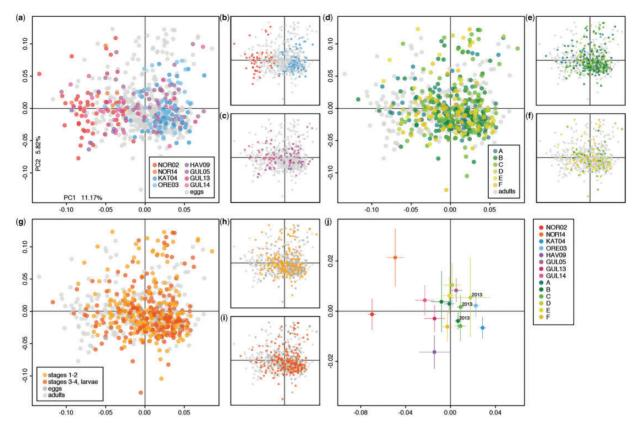


Figure 3. PCA (a–i). Principal component analysis (PCA) highlighting different groupings: (a–c) adult Atlantic cod, (a) all adult individuals, (b) adult reference samples from adjacent populations in the North Sea and Kattegat/Öresund, (c) adult fjord samples, (d–i) Atlantic cod eggs, (d) all eggs sorted according to sampling location, (e) 2013 egg samples, (f) 2014 egg samples, (g) all eggs sorted according to developmental stages, (h) stage 1–2 eggs, (i) stage 3–4 eggs and larvae, (j) PCA mean scores for each sampling location including standard error.

abundance in the Swedish Skagerrak inshore over the last three decades (Pihl and Ulmestrand, 1993; Svedäng, 2003; Cardinale and Svedäng, 2004; Svedäng and Svenson, 2006; Bartolino et al., 2012). This over time steady supply of juveniles, has been credibly linked to the transportation of propagules (eggs and larvae) from offshore spawning aggregations/populations in the Kattegat and the North Sea into the Skagerrak inshore using a combination of statistical modelling (Spies et al., 2018), oceanographic modelling (Jonsson et al., 2016) and genetic studies (Knutsen et al., 2004; Stenseth et al., 2006; Barth et al., 2017). Since this inflow of recruits into the coastal Skagerrak stocks has never transformed into a high abundance of adult cod (Svedäng, 2003; Svedäng and Svenson, 2006; Bartolino et al., 2012), it has been hypothesized that the currently low abundance of adult cod in the eastern Skagerrak is due to return migrations to natal areas in the North Sea and Kattegat (Pihl and Ulmestrand, 1993; Svedäng, 2003). Indeed, such migratory behaviours have been corroborated in tagging and genetic studies (Svedäng et al., 2007; André et al., 2016).

Conclusively, the explanation of the difference between former rich and productive cod stocks at the Swedish Skagerrak coast and the current depleted state has been limited to speculations that local spawning cod may have strongly contributed to the previous adult cod abundance (e.g. Svedäng, 2003). Since this study provides pieces of evidence suggesting that local cod spawning still is a regular event on the Swedish Skagerrak coast, the discrepancy between past and present productivity may hence be seen as partly resolved. The widespread occurrence of local spawning cod is the likely reason why the former abundance of adult cod was considerably higher when those local aggregations were more productive.

The field surveys

Cod eggs in early developmental stages were found in all localities and both years. Cod eggs at stages I-II are 0-6 days old at the ambient water temperatures (Geffen et al., 2006). It may, therefore, seem reasonable to assume that only limited horizontal transport of the eggs, at \sim 1–4 km per day, can have taken place since oviposition (Jonsson et al., 2016, Table 6; see also Arneborg, 2004; Knutsen et al., 2007; Espeland et al., 2015; Øresland and Ulmestrand, 2013), strongly indicating local spawning activity. The dispersal distance depends, however, not only on the duration in the water mass but also on whether the eggs are located below or above the halocline (Pacariz et al., 2014; Espeland et al., 2015; Jonsson et al., 2016). Estimates of the average turnover time in the sill fjord Gullmarfjord is 16-26 days for the water above the halocline, and 40 days for the intermediate water below the halocline (Arneborg, 2004). In the nearby Brofjord, which is sheltered by small islands and skerries, the water exchange below the halocline at 16 m depth has been observed to be very slow in the summer period (Øresland and Ulmestrand, 2013). However, experiments with drifters demonstrated relatively fast movements

NOR02 – NOR14 0.0704 GUL05 0.1169				GUL14	HAV09	KAT04	ORE03	2013A	2013B	2013C	2013D	2014B	2014C	2014D	2014E	2014F
)4 –															
		I														
		0.0082	I													
	89 0.0452	0.0198	-0.0086	I												
		-0.0051	-0.0119	0.0058	I											
		0.0115	0.0371	0.0608	0.0266	I										
		0.0011	0.0338	0.0543	0.0121	0.0005	I									
		-0.0017	0.0019	0.0123	-0.0031	0.0193	0.0093	I								
		-0.0005	0.0103	0.0281	-0.0019	0.0106	0.0043	0.0019	I							
		-0.0016	0.0103	0.0320	-0.0058	0.0134	0.0023	0.0008	-0.0009	I						
		-0.0091	-0.0033	0.0047	-0.0066	0.0127	0.0021	-0.0161	-0.0067	-0.0074	ı					
		-0.0042	0.0109	0.0058	0.0043	0.0425	0.0248	-0.0019	0.0209	0.0172	0.0011	I				
		0.0010	0.0160	0.0344	-0.0010	0.0130	0.0074	0.0051	0.0013	-0.0031	-0.0026	0.0133	I			
		-0.0030	0.0179	0.0302	0.0086	-0.0020	-0.0093	0.0007	-0.0064	0.0019	-0.0119	0.0221	0.0179	I		
2014E 0.11	40 0.0938	-0.0081	0.0039	0.0144	-0.0084	0.0205	0.0067	-0.0032	-0.0009	-0.0028	-0.0116	0.0055	0.0012	-0.0005	I	
2014F 0.1054	54 0.0795	-0.0002	-0.0021	0.0071	-0.0045	0.0252	0.0197	-0.0005	0.0013	0600.0	-0.0066	-0.0019	0.0075	0.0080	0.0006	I

of large water masses in the surface layers, which also was reflected in a varying halocline depth. In the present study, we made no records of the vertical distribution of cod eggs, and it, therefore, remains uncertain how far eggs may have drifted, and consequently if some eggs could have been transported and dispersed from some spawning locations outside the area of investigation. Nevertheless, modelled drift distances and water turnover rates for the fjord water masses are consistent with local spawning activity. In comparison, Myksvoll *et al.* (2011) and Myksvol *et al.* (2014) showed high retention of cod eggs inside a Norwegian fjord and negligible transport from coastal areas into fjords.

The observed gradual development of the eggs to the larval stage over the sampling period is also consistent with local spawning activity. In other words, if the eggs had originated from spawning sites outside the investigated coastal areas, it is unlikely that these would have reached the Swedish Skagerrak coast in a seasonal succession of developmental stages, i.e. from very early stages (eggs with just 0–4 cells), and thereafter continuously up to the larval stage. In comparison, sexual mature plaice (*Pleuronectes platessa*), seldomly occur at the Swedish Skagerrak coast and have a very low local spawning activity. Hence, most plaice eggs are presumably transported from offshore spawning sites to the Swedish coast (Ulmestrand, 1992; Ulrich *et al.*, 2013). Indeed, all plaice eggs were at the same late developmental stages throughout the study (i.e. stage III–V, Supplementary Table S4).

Also, our results give a possibility to assess the present local population status (c.f. Bartolino et al., 2012; Bryhn et al., 2017). The observed maximal egg densities, including both years, varied between 0.18 and 5.3 stage I-II cod eggs m⁻² between studied areas (Table 4). This range of cod abundance was considerably lower compared with what has been found in similar studies at the Norwegian Skagerrak coast (e.g. Espeland et al., 2007). However, an unbiased, quantitative comparison is not possible as the reported densities by Espeland et al. reflected only stage I cod egg by metre vertical haul, and was not normalized for the opening area of the VP2 dip-net. This discrepancy between areas is consistent with the present depleted status of cod on the Swedish part of the Skagerrak coast (c.f. Bartolino et al., 2012). The highest densities in this study were recorded from sampling stations in Bottnafjord and Brofjord, suggesting somewhat larger spawning aggregations in these two areas.

Genetic analysis of the egg samples

The rather small set of SNP loci used were selected to detect differentiation between the two major spawning units North Sea and Kattegat, with limited power to delineate more subtle population structure. For example, the recent findings of a western Skagerrak fjord type associated with chromosomal rearrangements observed by Barth *et al.* (2017), is unlikely to be detectable in the present study.

As expected, the PCA separated the adult reference samples in one North Sea cluster and one Kattegat cluster (Figure 3b and j). The adult fjord samples clustered in between, with the Gullmarfjord 2005 sample closer to the Kattegat and the other fjord samples closer to the North Sea (Figure 3c and j). Using a much larger set of ~6000 loci, Barth *et al.* showed that individual adults from the Gullmarfjord seem to belong to either of the North Sea or the Kattegat cluster, but as a group showed intermediate clustering (Figures 3b and S3a3 in Barth *et al.*, 2017).

They concluded that the Gullmarfjord cod might be a mechanical mix of the North Sea and Kattegat/Öresund cod rather than a distinct fjord population. Here we demonstrate that local spawning occurs inside the fjords, and that the eggs, although showing a somewhat scattered clustering, clearly group with the adult 2005 Gullmarfjord cod collected deep inside the fjord, indicating that adult individuals and eggs belong to the same genetic unit(s), adding evidence for the existence of a fjord population (Figure 3j and Table 5). The eggs are differentiated from adult cod collected in the eastern North Sea and the English Channel, and, to a lesser degree, also from the Kattegat and Öresund cod. The closer similarity to the Kattegat than the North Sea is consistent with a recent egg dispersal model by Jonsson et al. (2016) indicating that the Swedish Skagerrak coast may have stronger connectivity with the Kattegat than the North Sea. This similarity between the Swedish Skagerrak coast and the Kattegat, in spite of the fact that juvenile cod in the Skagerrak inshore, at present, seem to originate from the North Sea rather than the Kattegat due to the depletion of the Kattegat stock (André et al., 2016; Barth et al., 2017), might reflect a historically stronger genetic influence from the Kattegat cod.

Finally, our results with a more dichotomous clustering of adults compared with eggs may reflect a selection or sorting process, where a weak local population producing eggs is swamped by immigration of drifting juveniles and swimming adults from an adjacent population, e.g. the North Sea (c.f. André *et al.*, 2016).

Conclusions

The occurrence of locally spawned cod eggs suggests that spawning on the Swedish Skagerrak coast, in fact, takes place. The higher degree of genetic similarity between coastal cod eggs and the Kattegat/Öresund cod compared with the North Sea cod further suggests close connectivity between different populations in the region. These eggs could belong either to a coastal subpopulation that is a remnant stock of a once much larger cod population (e.g. Svedäng and Bardon, 2003) or to a newly formed subpopulation that is now successfully inhabiting the coastal ecosystems along the Swedish Skagerrak coast. In either case, the discovery of locally spawned cod eggs in an area where Atlantic cod were believed to be extirpated due to the overfishing is encouraging news. However, as the fish productivity of the Skagerrak coastal area is far from restored, the present unsatisfactorily situation hints that the stock is still struggling to overcome thresholds.

Supplementary data

Supplementary material is available at the *ICESJMS* online version of the manuscript.

Acknowledgements

We thank the Swedish Agency for Marine and Water Management (SwAM), the Gothenburg University Centre for Marine Evolutionary Biology (www.cemeb.science.gu.se), and the EU-INTERREG projects CodS and MarGen for funding. We are sincerely grateful to Martin Taylor at University of East Anglia, UK, for genotyping the cod eggs and an adult reference sample.

References

Aljanabi, M. S., and Martinez, I. 1997. Universal and rapid salt-extraction of high quality genomic DNA for PCR-techniques. Nucleic Acids Research, 25: 4692–4693.

- André, C., Svedäng, H., Knutsen, H., Dahle, G., Jonsson, P., Ring, A-K., Sköld, M. *et al.* 2016. Population structure in Atlantic cod in the eastern North Sea—Skagerrak—Kattegat: early life stage dispersal and adult migration. BMC Research Notes, 9: 63.
- Arneborg, L. 2004. Turnover times for the water above sill level in Gullmar Fjord. Continental Shelf Research, 24: 443–460.
- Barth, J. M. I., Berg, P. R., Jonsson, P. R., Bonanomi, S., Corell, H., Hemmer-Hansen, J., Jakobsen, K. S. *et al.* 2017. Genome architecture enables local adaptation of Atlantic cod despite high connectivity. Molecular Ecology, 26: 4452–4466.
- Bartolino, V., Cardinale, M., Svedäng, H., Casini, M., Linderholm, H. W., and Grimwall, A. 2012. Historical spatiotemporal dynamics of eastern North Sea cod. Canadian Journal of Fisheries and Aquatic Sciences, 69: 833–841.
- Benjamini, Y., and Hochberg, Y. 1995. Controlling the false discovery rate: a practical and powerful approach to multiple testing. Journal of the Royal Statistical Society, Series B, 57: 289–300.
- Berg, P. R., Jentoft, S., Star, B., Ring, K. H., Knutsen, H., Lien, S., Jakobsen, K. S. *et al.* 2015. Adaptation to low salinity promotes genomic divergence in Atlantic cod (*Gadus morhua* L.). Genome Biology and Evolution, 7: 1644–1663.
- Berg, P., Star, B., Pampoulie, C., Sodeland, M., Barth, J. M. I., Knutsen, H., Jakobsen, K. *et al.* 2016. Three chromosomal rearrangements promote genomic divergence between migratory and stationary ecotypes of Atlantic cod. Scientific Reports, 6: 23246.
- Bonanomi, S., Overgaard Therkildsen, N., Retzel, A., Berg Hedeholm, R., Wæver Pedersen, M., Meldrup, D., and Pampoulie, C. *et al.* 2016. Historical DNA documents long-distance natal homing in marine fish. Molecular Ecology, 25: 2727–2734.
- Börjesson, P., Jonsson, P., Pacariz, S., Björk, G., Taylor, M. I., and Svedäng, H. 2013. Spawning of Kattegat cod (*Gadus morhua*) – mapping spatial distribution by egg surveys. Fisheries Research, 147: 63–71.
- Bryhn, A., Lundström, K., Johansson, A., Ragnarsson Stabo, H., and Svedäng, H. 2017. A continuous involvement of stakeholders promotes the ecosystem approach to fisheries in the 8-fjords area on the Swedish west coast. ICES Journal of Marine Science, 74: 431–442.
- Bui, A. O. V., Castonguay, M., Ouellet, P., and Sévigny, J-M. 2011. Searching for Atlantic cod (*Gadus morhua*) spawning sites in the northwest Gulf of St Lawrence (Canada) using molecular techniques. ICES Journal of Marine Science, 68: 911–918.
- Cardinale, M., and Svedäng, H. 2004. Modelling recruitment and abundance of Atlantic cod, (*Gadus morhua*), in the eastern Skagerrak–Kattegat (North Sea): evidence of severe depletion due to a prolonged period of high fishing pressure. Fisheries Research, 69: 263–282.
- Costello, C., Ovando, D., Clavelle, T., Strauss, C. K., Hilborn, R., Melnychuk, M. C., Branch, T. A. *et al.* 2016. Global fishery prospects under contrasting management regimes. Proceedings of the National Academy of Sciences of the United States of America, 113: 5125–5129.
- Espeland, S. H., Albretsen, J., Olsen, E. M., and Bodvin, T. 2015. Modelling drift of pelagic offspring: the importance of egg surveys in providing a realistic model initialization. ICES Journal of Marine Science, 72: 2578–2589.
- Espeland, S. H., Gundersen, A. F., Olsen, E. M., Knutsen, H., Gjøsæter, J., and Stenseth, N. C. 2007. Home range and elevated egg densities within an inshore spawning ground of coastal cod. ICES Journal of Marine Science, 64: 920–928.
- Geffen, A. J., Fox, C. J., and Nash, R. D. M. 2006. Temperature–dependent development rates of cod *Gadus morhua* eggs. Journal of Fish Biology, 69: 1060–1080.
- Hagström, O., Larsson, P-O., and Ulmestrand, M. 1990. Swedish cod data from the international young fish surveys 1981–1990. Demersal Committee, CM (1990)/G: 65.

- Hallbäck, H., Hagström, O., and Winström, K. 1974. Fiskeribiologiska undersökningar i Brofjorden 1972–74. Meddelande från Havsfiskelaboratoriet, Lysekil 175. 45 pp. (in Swedish).
- Heath, M. R., Culling, M. A., Crozier, W. W., Fox, C. J., Gurney, W. S. C., Hutchinson, W. F., Nielsen, E. E. et al. 2014. Combination of genetics and spatial modelling highlights the sensitivity of cod (*Gadus morhua*) population diversity in the North Sea to distributions of fishing. ICES Journal of Marine Science, 71: 794–807.
- Heath, M. R., Kunzlik, P. A., Gallego, A., Holmes, S. J., and Wright, P. J. 2008. A model of meta-population dynamics for North Sea and West of Scotland cod - The dynamic consequences of natal fidelity. Fisheries Research, 93: 92–116.
- Hutchings, J. A. 2000. Collapse and recovery of marine fishes. Nature, 406: 882–885.
- Hutchings, J. A. 2014. Renaissance of a caveat: Allee effects in marine fish. ICES Journal of Marine Science, 71: 2152–2157.
- ICES, 2017. ICES WGNSSK Report 2017. Cod (Gadus morhua) in Subarea 4, Divisions 7.d and Subdivision 20 (North Sea, Eastern English Channel, Skagerrak).
- Jacobsson, A., and Fiskmärkning, S. N. V. 1982. Femårsrapport Vatten 1977–1981.
- Jonsson, P. R., Corell, H., André, C., Svedäng, H., and Moksnes, P-O. 2016. Recent decline in cod stocks in the North Sea—Skagerrak—Kattegat area shifts the sources of larval supply. Fisheries Oceanography, 25: 210–228.
- Kirubakaran, T. G., Grove, H., Kent, M. P., Sandve, S. R., Baranski, M., Nome, T., De Rosa, M. C. *et al.* 2016. Two adjacent inversions maintain genomic differentiation between migratory and stationary ecotypes of Atlantic cod. Molecular Ecology, 25: 2130–2143.
- Knutsen, H., André, C., Jorde, P. E., Skogen, M. D., Thuróczy, E., and Stenseth, N. C. 2004. Transport of North Sea cod larvae into the Skagerrak coastal populations. Proceedings Royal Society B, 271: 1337–1344.
- Knutsen, H., Jorde, P. E., Hutchings, J., Hemmer-Hansen, J., Grønkjær, P., Jørgensen, K-E., Andre, C., *et al.* 2018. Stable coexistence of genetically divergent Atlantic cod ecotypes at multiple spatial scales. Evolutionary Applications, 11: 1527–1539.
- Knutsen, H., Olsen, E. M., Ciannelli, L., Espeland, S. H., Knutsen, J. A., Simonsen, J. H., Skreslet, S. *et al.* 2007. Egg distribution, bottom topography and small-scale cod population structure in a coastal marine system. Marine Ecology Progress Series, 333: 249–255.
- Knutsen, H., Olsen, E. M., Jorde, P. E., Espeland, S. H., André, C., and Stenseth, N. C. 2011. Are low but statistically significant levels of genetic differentiation in marine fishes 'biologically meaningful'? A case study of coastal Atlantic cod. Molecular Ecology, 20: 768–783.
- Kuparinen, A., Keith, D. M., and Hutchings, J. 2014. Allee effect and the uncertainty of population recovery. Conservation Biology, 28: 790–798.
- Lilly, G. R., Wieland, K., Rothschild, B., Sundby, S., Drinkwater, K., Brander, K., Ottersen, G., *et al.* 2008. Decline and recovery of Atlantic cod (Gadus morhua) stocks throughout the North Atlantic. Resiliency of gadid stocks to fishing and climate change, pp. 39–66. Alaska Sea Grant College Program, AK-Sg-08–01, 2008.
- Long, R. D., Charles, A., and Stephenson, R. L. 2015. Key principles of marine ecosystem-based management. Marine Policy, 57: 53–60.
- Munk, P., Larsson, P-O., Danielssen, D. S., and Moksness, E. 1999. Variability in frontal zone formation and distribution of gadoid fish larvae at the shelf break in the northeastern North Sea. Marine Ecology Progress Series, 177: 221–233.
- Munk, P., Fox, C. J., Bolle, L. J., van Damme, C. J. G., Fossum, P., and Kraus, G. 2009. Spawning of North Sea fishes linked to hydrographic features. Fisheries Oceanography, 18: 458–469.

- Myksvol, M. S., Jung, K-M., Albretsen, J., and Sundby, S. 2014. Modelling dispersal of eggs and quantifying connectivity among Norwegian coastal cod subpopulations. ICES Journal of Marine Science, 71: 957–969.
- Myksvoll, M. S., Sundby, S., Adlandsvik, B., and Vikebø, F. B. 2011. Retention of coastal cod eggs in a fjord caused by interactions between egg buoyancy and circulation pattern. Marine and Coastal Fisheries, 3: 279–294.
- Neubauer, P., Jensen, O. P., Hutchings, J. A., and Baum, J. K. 2013. Resilience and recovery of overexploited marine populations. Science, 340: 347–349.
- Øresland, V., and Ulmestrand, M. 2013. European lobster subpopulations from limited adult movements and larval retention. ICES Journal of Marine Science, 70: 532–539.
- Pacariz, S., Björk, G., Jonsson, P., Börjesson, P., and Svedäng, H. 2014. A model study of the large-scale transport of fish eggs in the Kattegat in relation to egg density. ICES Journal of Marine Science, 71: 345–355.
- Patterson, N., Price, A. L., and Reich, D. 2006. Population structure and eigenanalysis. PLoS Genetics, 2: e190.
- Pihl, L., and Ulmestrand, M. 1993. Migration pattern of juvenile cod (*Gadus morhua*) on the Swedish west coast. ICES Journal of Marine Science, 50: 63–70.
- Price, A. L., Patterson, N. J., Plenge, R. M., Weinblatt, M. E., Shadick, N. A., and Reich, D. 2006. Principal components analysis corrects for stratification in genome-wide association studies. Nature Genetics, 38: 904–909.
- R Core Team. 2017. R: a language and environment for statistical computing. R Foundation for Statistical Computing, Vienna, Austria. https://www.R-project.org/.
- Rose, G. A., Nelson, R. J., and Mello, L. G. S. 2011. Isolation or metapopulation: whence and whither the Smith Sound cod? Canadian Journal of Fisheries and Aquatic Sciences, 68: 152–169.
- Rose, G. A., and Rowe, S. 2015. Northern cod comeback. Canadian Journal of Fisheries and Aquatic Sciences, 72: 1789–1798.
- Sinclair, A. F., Swain, D. P., and Hanson, J. M. 2002. Disentangling the effects of size-selective mortality, density and temperature on length-at-age of Atlantic cod (*Gadua morhua*) in the southern Gulf of St. Lawrence. Canadian Journal of Fisheries and Aquatic Sciences, 59: 372–382.
- Sinclair, M., and Solemdal, P. 1988. The development of "population thinking" in fisheries biology between 1878 and 1930. Aquatic Living Resources, 1: 189–213.
- Sköld, M., Svedäng, H., Valentinsson, D., Jonsson, P., Börjesson, P., Lövgren, J., Nilsson, H. C. *et al.* 2011. Fiskbestånd och bottenmiljö vid svenska västkusten 2004–2009 – effekter av trålgränsutflyttning och andra fiskeregleringar. Finfo 48 pp. (in Swedish with English summary).
- Smedbol, R. K., and Stephenson, R. 2001. The importance of managing within-species diversity in cod and herring fisheries of the north-western Atlantic. Journal of Fish Biology, 59: 109–128.
- Sodeland, M., Jorde, P. E., Lien, S., Jentoft, S., Berg, P. R., Grove, H., Kent, M. P. *et al.* 2016. "Islands of divergence" in the Atlantic cod genome represent polymorphic chromosomal rearrangements. Genome Biology and Evolution, 8: 1012–1022.
- Spies, I., Hauserd, L., Jorde, P. E., Knutsen, H., Punt, A. E., Lauren, A., Rogers, L. A. *et al.* 2018. Inferring genetic connectivity in real populations, exemplified by coastal and oceanic Atlantic cod. Proceedings of the National Academy of Science of the United States of America, 115: 4945–4950.
- Stenseth, N. C., Jorde, P. E., Chan, K-S., Hansen, E., Knutsen, H., André, C., Skogen, M. D. *et al.* 2006. Ecological and genetic impact of Atlantic cod larval drift in the Skagerrak. Proceedings of the Royal Society Series B, 273: 1085–1092.
- Svedäng, H. 2003. The inshore demersal fish community on the Swedish Skagerrak coast: regulation by recruitment from offshore sources. ICES Journal of Marine Science, 60: 23–31.

- Svedäng, H., and Bardon, G. 2003. Spatial and temporal aspects of the decline in cod (*Gadus morhua* L.) abundance in the Kattegat and eastern Skagerrak. ICES Journal of Marine Science, 60: 32–37.
- Svedäng, H., Hagberg, J., Börjesson, P., Svensson, A., and Vitale, F. 2004. Bottenfisk i Västerhavet. Fyra studier av beståndens status, utveckling och lekområden vid den svenska västkusten. (Demersal fish in the eastern North Sea. Four studies on stock status, development and spawning areas along the Swedish west coast). Finfo, 2004: 6 (in Swedish with English Summary).
- Svedäng, H., Righton, D., and Jonsson, P. 2007. Migratory behaviour of Atlantic cod *Gadus morhua*: natal homing is the prime stock separating mechanism. Marine Ecology Progress Series, 345: 1–12.
- Svedäng, H., and Svenson, A. 2006. Populations as behavioural units: inference from time series on juvenile cod abundance in the Skagerrak. Journal of Fish Biology, 69: 151–164.
- Taylor, M. I., Fox, C., Rico, I., and Rico, C. 2002. Species-specific TaqMan probes for simultaneous identification of (*Gadus morhua* L.), haddock (*Melanogrammus aeglefinus* L.) and whiting (*Merlangius merlangus* L.). Molecular Ecology, 2: 59–601.
- Thompson, B. M., and Riley, J. D. 1981. Egg and larval development studies in the North Sea cod (*Gadus morhua* L.). Rapports et

Proces-Verbaux des Reunions du Conseil International pour l'Exploration de la Mer, 178: 553–559.

- Thurstan, R. H., and Roberts, C. M. 2010. Ecological meltdown in the Firth of Clyde, Scotland: two centuries of change in a coastal marine ecosystem. PLoS One, 5: e11767.
- Ulmestrand, M. 1992. The geographical distribution, size composition and maturity stages of plaice *Pleuronectes platessa* (L.) during spawning season in the Skagerrak and Kattegat. Meddelande Från Havsfiskelaboratoriet, 325. 8 pp.
- Ulrich, C., Boje, J., Cardinale, M., Gatti, P., LeBras, Q., Andersen, M., Hemmer-Hansen, J., *et al.* 2013. Variability and connectivity of plaice populations from the Eastern North Sea to the Western Baltic Sea, and their consequences for assessment and management. Journal of Sea Research, 84: 40–48.
- Vitale, F., Börjesson, P., Svedäng, H., and Casini, M. 2008. The spatial distribution of cod (*Gadus morhua* L.) spawning grounds in the Kattegat, eastern North Sea. Fisheries Research, 90: 36–44.
- Zemeckis, D. R., Liu, C., Cowles, G. W., Dean, M. J., Hoffman, W. S., Martins, D., and Cadrin, S. X. 2017. Seasonal movements and connectivity of an Atlantic cod (*Gadus morhua*) spawning component in the western Gulf of Maine. ICES Journal of Marine Science 74: 1780–1796.

Handling editor: David Secor