FIELD METHODS FOR FISH BEHAVIOUR STUDIES USED IN NORWAY

by

Å.Bjordal and O.R.Godø

Institute of Marine Research, P.O. Box 1870, N-5024 Bergen, Norway

INTRODUCTION

Understanding of fish behaviour is fundamental both for the development of effective and selective fishing methods and for precise abundance estimation of fish stocks. Although the development of different fishing gears have been based on observed or assumed behaviour of fish – until recent years, the possibilities for observations of fish behaviour has been restricted to direct visual observations of fish. However, during the last two decades – our possibilities for observing fish behaviour have increased significantly, through technological developments within hydroacoustics, underwater photography and video, underwater telemetry systems and data storage tags and various other methods. The intention of this paper is to give a brief overview of the development and state of the art for different field methods used for fish behaviour studies in Norway. The main developments writhing methodology for field studies of fish behaviour are summarised in Table 1.

Table 1. Introduction of major new technological innovations in fish behaviour studies during the last 20 years.

Year	1975	1980	1985		1990	1995
Under-	Studies of		ROV		Self	Barrel with
water-	bait, pots		Ocean I	Rover	contained	radio transm
Video	longline				systems	
						Focus
Hydro		Mobile	Trawl	Sonar	Acoustics	
Acoustics		echo	sonar	school	on UV-	
		sounders		behavio	our vehicle	
		avoidance				
		behaviour				
Electronic	UV-telemetry			VEMCO		Data
Tags	positioning depth,heart				Accurate	storage
					positioning	tags
	beat					

1. UNDERWATER PHOTOGRAPHY AND VIDEO

Underwater housings for photo- and 16 mm film cameras were developed in the 60-ies. However, these were never extensively used for fish behaviour observations, and thus these photography methods did never add a significant contribution to our knowledge of fish behaviour.

1.1. Underwater video observation in relation to fixed fishing gears.

The development of underwater video cameras was of significant importance for extensive studies of fish behaviour. The first equipment of this kind used for fish behaviour studies in Norway was a low-light, wide angle camera (Hydro Products, SIT) that was used from the mid-seventies, mainly for fish behaviour studies in relation to fixed gears as longlines and pots (Fernø et al, 1976, 1986; Valdemarsen, 1977; Bjordal, 1979, 1986; Huse, 1979, Huse and Fernø, 1990). Fig. 1 shows a typical experimental set-up for studies of fish behaviour related to longlines.

Although more sophisticated cameras (low light, colour, zoom) and other equipment (like pan and tilt units) have been applied in later years, the basic experimental set-up for observation of fixed gears has been maintained as shown in Fig. 1. In addition to the use of a camera systems deployed from an anchored vessel, vessel-independent systems have been developed. One is based on a self-contained unit with an underwater-housing with camera and video-recorder that is set and retrieved with the gear. This has been used successfully for fish behaviour studies with fixed gears as well as with trawls and seine nets. To obtain video observations throughout the fishing period, a time lapse video recorder is often used - with the possibility to compress 24 h of observation in one 3 h video tape. Another development is a camera/gear rig with a cable connection to a surface buoy either with a video recorder or with a unit that transmits the video-signals to the vessel (Fig. 2).

2.2. Underwater video observations of fish behaviour in relation to towed gears.

Observations of fish behaviour in relation to trawl gear dates back to the mid 80s, with the introduction of the towed vehicle Ocean Rover (Seametrix, Scotland). Equipped with a low light underwater video camera, and good manuevering abilities relative to the trawl during towing, this technology opened new and excellent opportunities for observation of fish behaviour at different stages of the trawling process (Fig. 3). The Ocean Rover and in recent years the Focus (Denmark) towed vehicles have been used for extensive studies of fish behaviour, particularly with trawl gear. These observations have provided invaluable information and a significantly increased understanding of the fish capture process in trawling, including major factors as sweeping effects, escapement of fish in front of- and from the trawl as well as the interaction between different species and various selective devices. In later years, self contained camera /recorder units mounted directly on the trawl to observe fish reaction at specific parts of the gear have been used with good results. These units have also proven to be very useful for behaviour studies of fish during the capture process with seine nets.

3. ACOUSTIC METHODS

Fisheries acoustics techniques for stock assessment and fish behaviour studies have developed tremendously during the last 30-years. We will focus on a brief introduction to those of major interest in relation to fish behaviour studies.

A rough overview of different acoustic systems and the platforms to which they are or may be coupled, are given in Fig. 4 and in Table 2 along with existing and potential applications. Acoustics have been used to study a)*natural fish behaviour*, b)*affected behaviour and*

c)*migration direction and speed.* In addition to a survey vessel as the traditional platform type, we apply floating buoys, which either log the data for later retrieval or transmit the results via a radio link. Towed vehicles or bodies (Fig. 3, 4) are used to approach the fish targets and towed gears. Trawl systems include instrumentation with cable connection to the survey vessel, which are attached to trawls to monitor fish distribution in the trawl opening or above the trawl. We are presently about to try stationary systems which in principle are similar to the buoy system but placed on bottom or anchored. Further, a feasibility study of using a remote controlled/automatic underwater vehicles (AUV) is presently being done.

The systems referred to in Table 2 have different applications. *Traditional echo sounders* are split beam sounders connected to echo integrators. They give information on density and distribution of fish (MacLennan and Simmonds, 1991), and, when resolved in single specimen, also facts on movements within the sound beam and fish size can be acquired Ona (1994). *Sonars* are used to monitor distribution and movements of fish schools in relation to the catching process or with respect to availability to the standard acoustic method (Misund *et al.*, 1996). Scanning sonars are used on mobile platforms (Table 2) to observe fish distribution in the near field of sampling gears (Ona 1994). *ADCP (Acoustic Doppler Current Profiler)* is developed for *in situ.* water current measurements. It has, however, been shown that fish in "layers" can be distinguished from the movements of the water masses by this system and migration speed and direction measured. *Broad band acoustics* has yet not been used, but an already developed system (Gordon, 1997) will be tested this year.

oustic methodology by platform type and application.							
PLATFORM TYPE	NATURAL	AFFECTED	MIGRATION				
• System	BEHAVIOUR	BEHAVIOUR					
Vessel mounted systems							
Traditional sounders	X						
• Sonar		Х	Х				
ADCP	Х		Х				
Floating buoys							
Traditional sounders	X						
Broad band acoustics	X	X	Х				
Stationary systems							
Traditional sounders		X	Х				
Broad band acoustics		X	Х				
ADCP			Х				
Towed vehicles (bodies)							
Traditional sounders		Х					
• Sonar		X					
Automatic vehicles							
Traditional sounders	X	X					
• Sonar	X	X					
Trawl systems							
Traditional sounders		X					
• Sonar		X					

Table 2. Acoustic methodology by platform type and application.

Proceedings of the 7th Russian/Norwegian Symposium: Gear Selection and Sampling Gears

3.1. Natural fish behaviour

Knowledge about the natural fish behaviour is essential to evaluate efficiency and reliability of scientific surveys (Godø, 1994). It is also important to know variability of fish natural behaviour in relation to species, fish size, season etc. to avoid confounding impacts on studies of affected behaviour. All assessment methods have a limited observation window (Fig. 4). Mainly sonar and traditional sounders connected to echo integrators (BEI) have been applied during standard surveys to monitor changes in distribution of fish related to the observation windows (Godø and Wespestad, 1993; Misund *et al.*, 1996; Michalsen *et al.*, 1996). Experience during recent years has shown that behaviour of fish may vary substantially. Therefore, basic knowledge about fish natural behaviour appears to be a prerequisite for meaningful interpretation of affected behaviour.

3.2. Affected behaviour

Information on affected behaviour is important for improving efficiency and selectivity of commercial fishing gears. On the other hand, affected behaviour may seriously alter species and size composition in sampling trawls, and if not taken into account, survey estimates of abundance may be seriously biased (Aglen 1994; Engås, 1994; Godø, 1994). The use of self contained systems like acoustic buoys is a major step forward in these studies (Fig. 5, Godø and Totland, 1996; Gordon, 1997). Also, split-beam acoustic systems on towed underwater vehicles represent an innovation with great potential (Fig. 3). Particularly, when these two systems are operated together in a systematic experimental set-up, quantification of the avoidance dynamics will be improved. An underwater vehicle equipped with standard acoustic instrumentation and developed for fish behaviour studies would make such studies much easier (Fig. 7). For studies of schooling fish behaviour the development of sonar technology during the 1990ies represent a new tool both for stock assessment and fish capture. Acoustic instrumentation on trawls has been used to study fish behaviour and distribution both within the trawl opening (Fig. 6) and above the trawl.

3.3. Migration

Migration is considered a major problem for survey reliability (MacLennan and Simmonds, 1991). Detailed information on migration from acoustics has not been widely used in Norway yet. The sonar method has been used to follow the herring migration (Pitcher *et al.*, 1996). It is however, planned to apply ADCP and broad band acoustics for such studies in nearest future.

4. ELECTRONIC TAGS

Tagging is widely applied in fisheries studies today. Traditional external tags are used for migration studies, various internal tags and micro wire tags are used for assessment purposes, and acoustic tags have wide applications in fish behaviour studies. We will here concentrate on applications and developments in electronic tags, which have been used in recent studies in Norway.

4.1. Monitoring fish behaviour, using ultrasonic tags.

Ultrasonic tags were developed in Norway in the early 70s, by the Sintef-group (Trondheim). The tags are attached to the fish and transmit signals to a hydrophone connected to a data storage and analysis unit. Typical parameters that can be measured are depth (pressure), temperature and heart beat frequency. Changes in heart beat frequency did for instance give

clear indications of the first response of the fish to an approaching trawl. However, ultrasonic tags have most extensively been used to track fish movements, e.g. the migration behaviour of salmon. (Holm *et al.*, 1996). This has traditionally been done by tagging the fish and and track its movements using a directive hydrophone from a vessel. By obtaining the direction to the fish from different locations, the position of the fish could be calculated and plotted to obtain tracks of the fish movement. However, tracking fish with this system is laborious and only a few fish can be tracked simultaneously.

In the early 90s the VEMCO (Canada) system for automatic positioning of fish was introduced. It is based on fish tagged with ultrasonic tags and array of 3-4 hydrophone buoys that receives the signals and transmit them further to a vessel or base station (Fig. 8). Based on the time difference between signal reception by the different hydrophones, the position of the fish is calculated automatically by a computer and plotted on a monitor. The system also calculates swimming speed and direction for the individual fish. The system is normally used to track 4-6 fish or crustaceans simultaneously.

The Vemco system has been used both to study natural behaviour and behaviour affected by different fishing gears for various fish and crustacean species, as Norway lobster and edible crab in relation to pots (Bjordal, 1993; Skajaa 1997), cod and ling in relation to longlines (Løkkeborg and Skajaa, 1997), cod in relation to trawls (Engås et al., 1997) and to study the difference in migration behaviour between coastal and oceanic cod (Godø, 1995).

4.2. Data storage tags (DST)

The miniaturisation of electronics has opened the way for new tagging applications. Tags, which store information on environmental, physiological and chemical processes, are attached to the fish and the recorded data is downloaded after recovery. Thus, detailed information on natural fish behaviour or physiological rhythm in relation to its environment can be studied over long periods. For species that occur close to surface, a light sensor can be used to determine geographical position from information on sunrise and sunset (Gunn *et al.*, 1994). Also, when the fish have certain behaviour in relation to currents, fish movements can be modelled quite adequately (Arnold and Metcalf, 1995). For acoustic surveys, the tilt angle of the fish, which can be monitored by such tags, determines acoustic property of individual fish. In Norway DSTs are now being used to study vertical migration behaviour and the related variation in tilt angle of cod. The results give insight the fish's availability to the bottom trawl survey and its acoustic target strength. Fig. 9 shows a cod being tagged with a data storage tag (DST) that records temperature, depth and tilt angle along with a plot of depth and temperature from a tagged fish at freedom for about one year.

REFERENCES

The reference list is not comprehensive regarding the work within the field but rather a selection of representative papers for the different methods described.

- AGLEN, A. 1994. Sources of Error in Acoustic Estimation of Fish Abundance. Pp107-133. In: A. Fernø, and S. Olsen (Eds.) Marine Fish Behaviour Related to Capture and Abundance Estimation. Fishing News Books, Oxford.
- ARNOLD, J.G. and METCALF, J.D. 1995. Seasonal migration of plaice (*Peauronectes platessa*) through the Dover Strait. Marine Biology, 127: 151-160.
- BJORDAL, Å. 1979. Factors affecting pot capture of Norway lobster (Nephrops norvegicus L.) and deep water shrimp (Pandalus borealis Krøyer) investigated by fishing trials and behaviour studies. Cand. Real thesis, University of Bergen, Norway, 97 p. (in Norwegian).
- **BJORDAL**, Å. 1986. The behaviour of Norway lobster towards baited creels and size selectivity of creels and trawl. *FiskDir. Skr. Ser. HavUnders.*, 18, 131-137.
- BJORDAL, Å. 1993. Tracking of Norway lobster (*Nephrops norvegicus*) using a radio link telemetry system. ICES, FTFB Working Group, Gothenburg, Sweden, 19-20 April, 1993.
- BJORDAL, Å. and LØKKEBORG, S. 1996. Longlining. Fishing News Books, Oxford, UK. 156 pp.
- ENGÅS, A. 1994. The Effects of Trawl Performance and Fish Behaviour on the Catching Efficiency of Demersal Sampling Trawls. In: A. Fernø, and S. Olsen (Eds.) Marine Fish Behaviour Related to Capture and Abundance Estimation. Fishing News Books, Oxford, pp.45-68.
- ENGÅS, A., HAUGLAND, E.K. and ØVREDAL, J.T. 1997. Reactions of cod (Gadus morhua) in pre-vessel zone to an approaching trawler under different light conditions. 2nd Conference on Fish Telemetry in Europe, La Rochelle, France, 5-9 April, 1997.
- FERNØ, A., JOHANNESSEN, A., OLSEN, K.L., SOLEMDAL, P., TILSETH, S. and VALDEMARSEN, J.W. 1976. Fish behaviour in relation to longlines observed by TV. ICES C.M., 1976, B:38.
- FERNØ, A., SOLEMDAL, P. and TILSETH, S. 1986. Field studies on the behaviour of whiting (*Gadus merlangus* L.) towards baited hooks. *FiskDir. Skr. Ser. HavUnders.*, 18, 83-95.
- GODØ, O.R. 1994. Factors affecting reliability of abundance estimates of ground fish from bottom trawl surveys. Pp166-199. In: A. Fernø, and S. Olsen (Eds.) Marine Fish Behaviour Related to Capture and Abundance Estimation. Fishing News Books, Oxford.
- GODØ, O.R. 1995. Transplantation-tagging –experiments in preliminary studies of migration of cod off Norway. ICES J. mar. Sci., 52: 953-960.
- GODØ, O.R. and TOTLAND, A. 1996. A stationary acoustic system for monitoring undisturbed and vessel affected fish behaviour. ICES C.M. 1996/B:12: 1-11.
- GODØ, O.R. and WESPESTAD, V.G. 1993. Monitoring changes in abundance of gadoides with varying availability to trawl and acoustic surveys. ICES J. mar.Sci., 50:39-51.
- GODØ, O.R., HUSE, I. and MICHALSEN, K. 1997. Bait defence behaviour of wolffish and its impact on long-line catch rates. ICES J. mar. Sci., 54: 273-275.
- GORDON, L. 1997. FishMASS: Fish Monitoring Acoustic Sensing System. ICES WG on fisheries acoustics science and technology. Hamburg, April 1997.

Proceedings of the 7th Russian/Norwegian Symposium: Gear Selection and Sampling Gears

- GUNN, J., POLACHECK, T., DAVIS, T., SHERLOCK, M. and BETLEHEM, A. 1994. The development and use of archival tags for studying the migration, behaviour and physiology of southern bluefin tuna, with an assessment of the potential for transfer of the technology to groundfish research. ICES C.M.1994/Mini: 21. 21p.
- HOLM, M., AURE, J. and HUSE, I. 1996. The migratory behaviour of Atlantic salmon smolts (*Salmo salar* L.) observed by ultrasonic tracking. Underwater Biometry, 1996.
- HUSE, I. 1979. Influence of hook design and gear materials in longlining for cod (*Gadus morhua* L.) and haddock (*Melanogrammus* aeglefinus L.) investigated by behaviour studies and fishing trials. Cand. Real thesis, University of Bergen, Norway, 122 p. (in Norwegian).
- HUSE I. and FERNØ, A. 1990. Fish behaviour studies as an aid to improved longline hook design. Fish Res., 9, 287-297.
- LØKKEBORG, S. Feeding behaviour of cod (*Gadus* morhua): activity rhythm and chemically mediated food search. Submitted to Animal behaviour.
- MACLENNAN, D.N. and SIMMONS, E.J. 1991. Fisheries Acoustics. Chapman Hall, London, 336 pp.
- MICHALSEN, K., GODØ, O.R. and FERNØ, A. 1996.Diel variation in the catchability of gadoids and its influence on the reliability of abundance indices. ICES J. mar. Sci., 53: 389-396.
- MISUND, O.A., AGLEN, A., HAMRE, J., ONA, E., RØTTINGEN, I., SKAGEN, D. and VALDEMARSEN, J.W. 1996. Improved mapping of schooling fish near the surface: comparison of abundance estimates obtained by sonar and echo integration. ICES J. mar. Sci., 53: 383-388.
- ONA, E. 1994. Recent Developments of Acoustic Instrumentation in Connection with Fish Capture and Abundance Estimation. Pp200-216. In: A. Fernø, and S. Olsen (Eds.) Marine Fish Behaviour Related to Capture and Abundance Estimation. Fishing, News Books, Oxford.
- PITCHER, T.J., MISUND, O.A., FERNØ, A. TOTLAND, B. and MELLE, V. 1996. Adaptive behaviour of herring schools in the Norwegian Sea as revealed by highresolution sonar. ICES J. mar. Sci., 53: 449-452.
- SKAJAA, K. 1997. Basic movement pattern and chemo-oriented search towards baited gears in demersal species; a field study of ling and edible crab. Cand. Scient. thesis, University of Bergen, Norway, 138 p.
- VALDEMARSEN, J.W., FERNØ, A. and JOHANNESSEN, A. 1977. Studies on the behaviour of some gadoid species in relation to traps. ICES C. M. 1977/B:42.

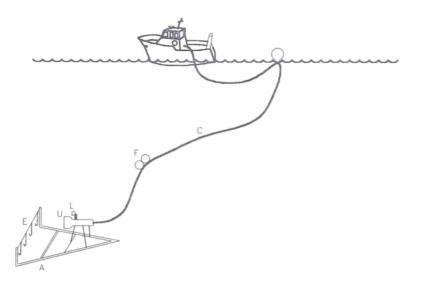


Fig. 1. Observations of fish behaviour with longlines, by a camera and gear rig suspended from a vessel (from Bjordal and Løkkeborg, 1996).

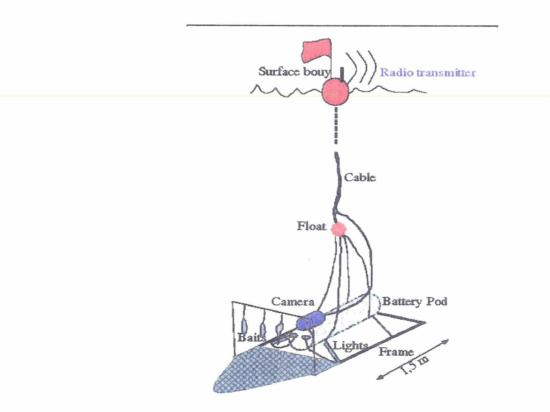


Fig. 2. Fish behaviour observations by self contained unit with wireless transmission of video signals to vessel/ base station (from Godø *et al.* 1997).

Proceedings of the 7th Russian/Norwegian Symposium: Gear Selection and Sampling Gears

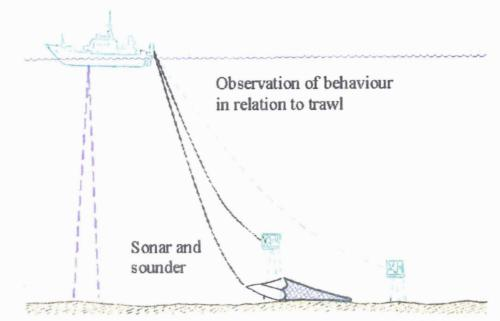


Fig. 3. Observation of fish behaviour during trawling, using a towed vehicle.

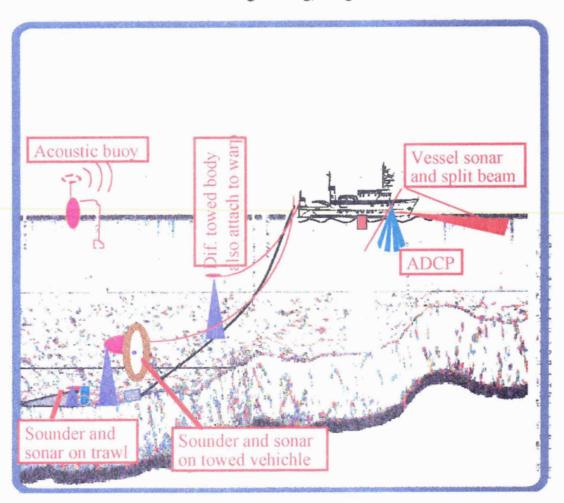


Fig. 4. Acoustic observation techniques attached to various platforms. The echogram shows recordings of gadoids partially available to the bottom trawl and the acoustic observation windows.

25

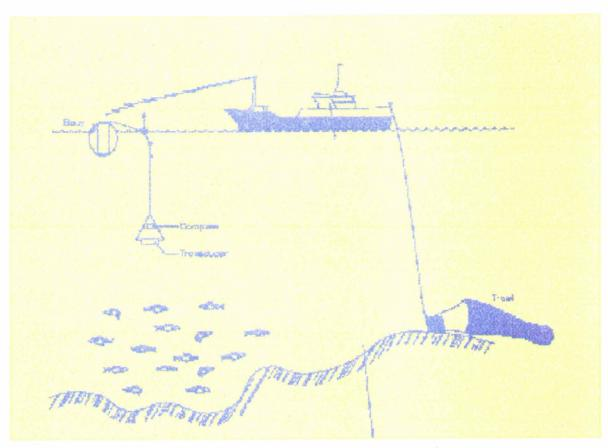



Fig. 5. The acoustic buoy with radio connection to the mother vessel.



Fig. 6. Density distribution of fish within the trawl opening of a Norwegian bottom sampling trawl observed and positioned by a scanning sonar mounted on the headline of the trawl (from Ona 1994).



27




Fig. 7. 'Hugin' is a semi-automatic underwater vehicle able to perform a sonar survey of 36 hours. If along with the mother vessel the data can be transferred via an acoustic link and displayed as survey proceeds. A feasibility study is underway for evaluating adaptation to fish behaviour studies.

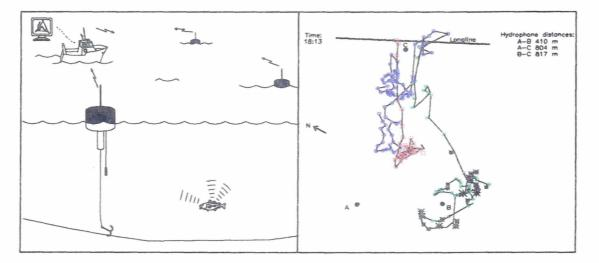



Fig. 8. The Vemco system for automatic positioning of fish (left), and a plot showing the track of three cod being attracted to a longline (right).



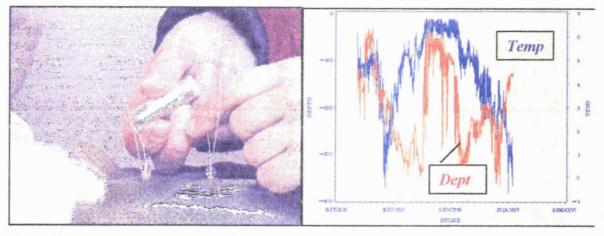


Fig. 9. Data storage tag being attached to a cod (left) and a temperature and depth time series after about one year in sea.

