Seabird monitoring and the Barents Sea ecosystem

Per Fauchald Norwegian Institute for Nature Research, Tromsø



SEAPOP Seabird population management and petroleum operation

- Norwegian national seabird mapping and monitoring program
- Started 2005
- Co-ordination of existing and future monitoring effort
- Organized by NINA, NP and the University of Tromsø
- Funded by Ministry of the Environment, Ministry Petroleum and Energy and the Oil Industry





Three main pillars

- Mapping seabirds offshore and along the coast
- 2. Monitoring seabird populations
- Monitoring diet, reproduction and adult survival

Monitoring key sites



- Population size
- Survival
- Reproduction
- Diet



- Counting seabirds from boats (strip transect sampling)
- Collaboration with the Institute of Marine Research:
 - Barents Sea ecosystem survey
 - Norwegian Sea ecosystem survey
 - Norwegian Coast ecosystem survey
- Funded by SEAPOP and the Research Council of Norway

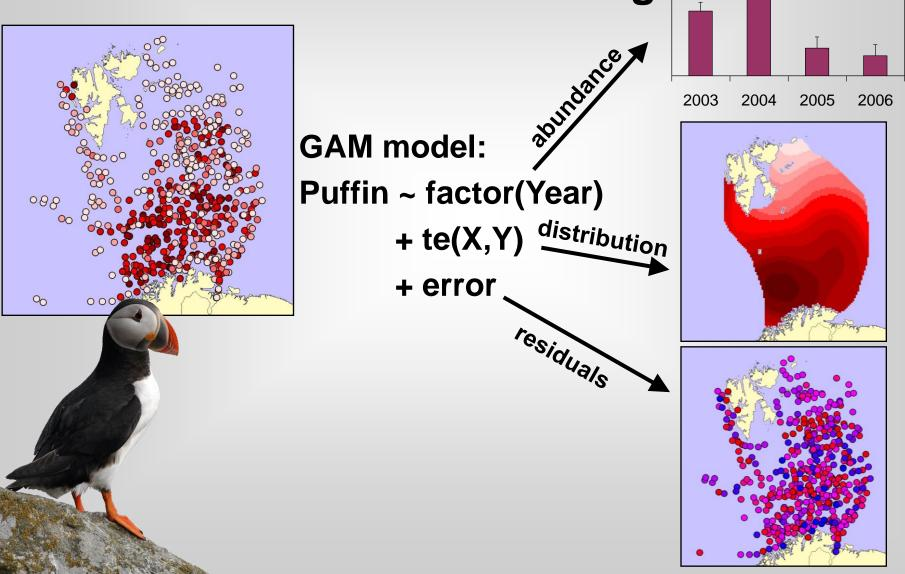
Seabirds at sea



Main objectives

- Mapping seabird habitats
 - Trophic interactions with other ecosystem components
 - Monitoring seabird populations at sea

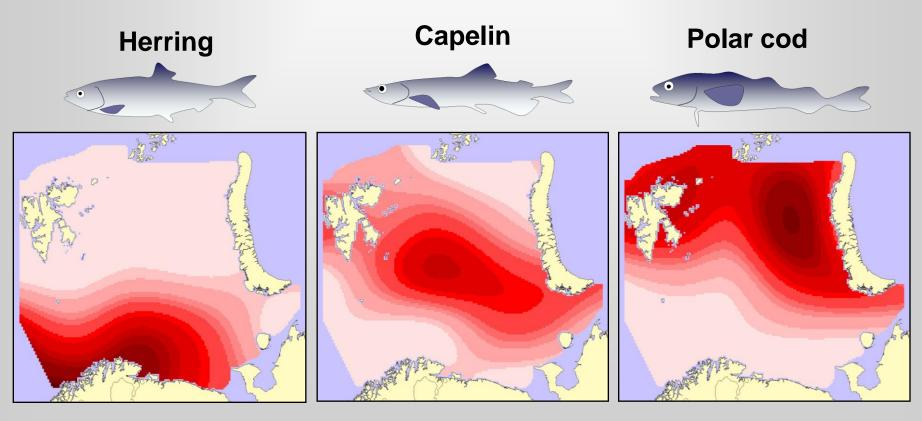
Barents Sea ecosystem survey Generalized additive modelling



Pelagic key species

Autumn distribution from GAM models


- acoustic data from autumn cruises 2003-2006

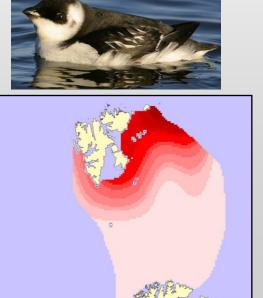


Seabird communities Northern, capelin & polar cod associated communities

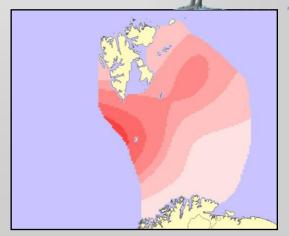
Autumn distribution from GAM models 2003-2006

Little auk Alle alle



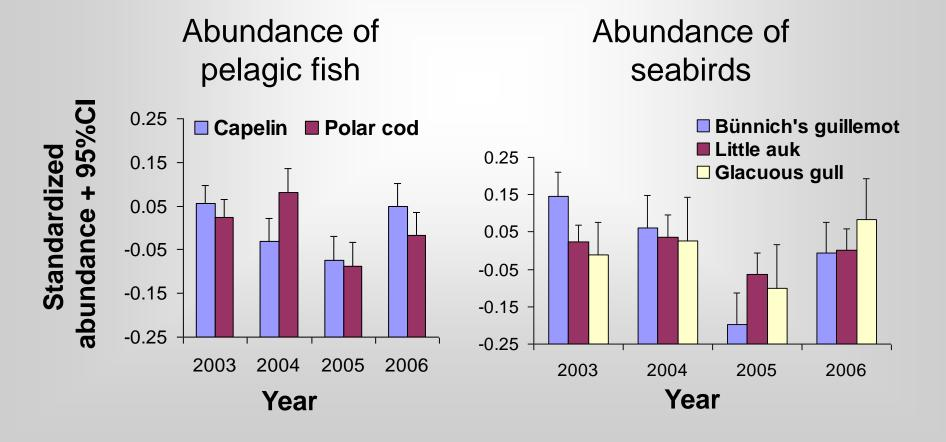






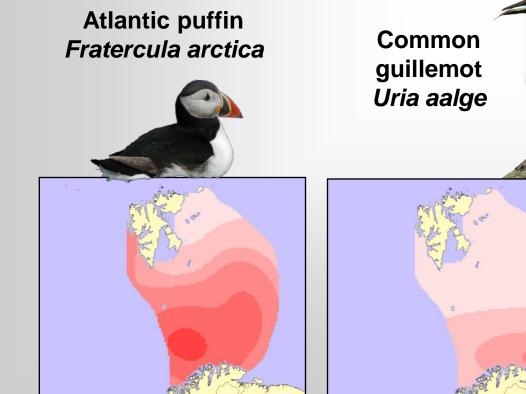
Seabird communities Northern, capelin & polar cod associated communities

Abundance estimates from GAM models 2003-2006



Seabird communities Southern, herring associated communities

Autumn distribution from GAM models 2003-2006

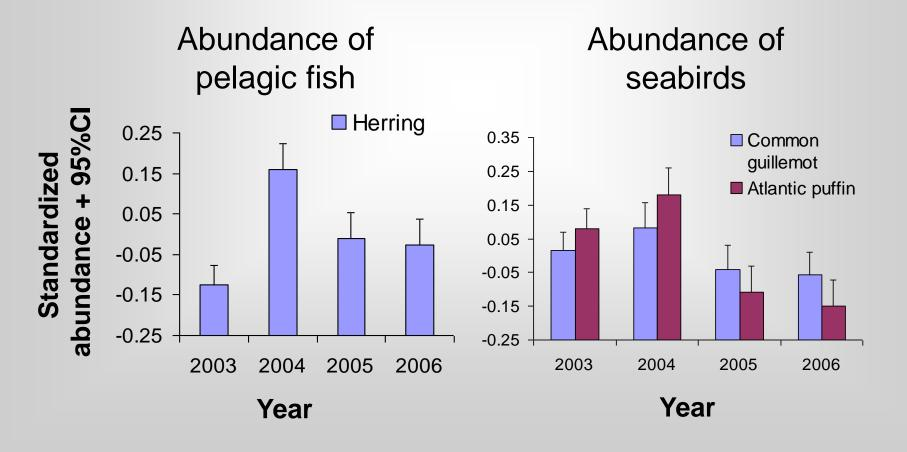




Seabird communities


Southern, herring associated communities

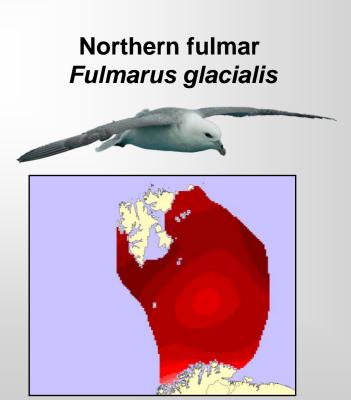
Abundance estimates from GAM models 2003-2006



Seabird communities Pelagic communities

Autumn distribution from GAM models 2003-2006

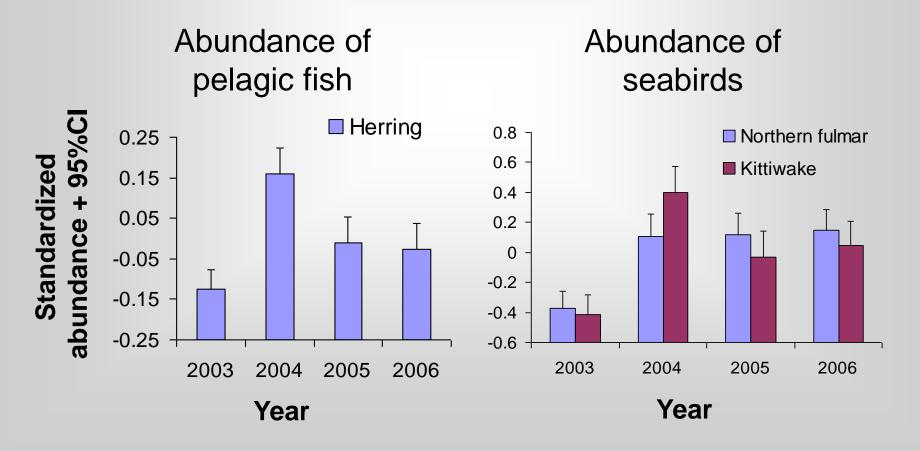




Seabird communities

Pelagic communities

Abundance estimates from GAM models 2003-2006



Conclusion

- Three distinct seabird communities
 - Northern communities associated with capelin & polar cod
 - 2. Southern communities associated with herring
 - 3. Pelagic communities
- Within communities: large synchronous changes in abundance
 - → Possibly associated with changes in main prey
 - → What happens when capelin is back?
 - → What are the relationships between sea and colonies?
- Weak residual spatial correlations
 - → Weak small-scale correlations

